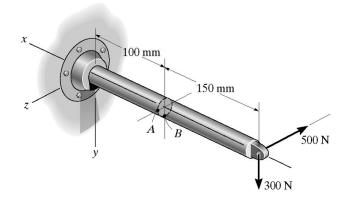
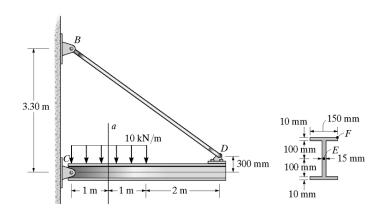
Name:

1. The bar has a diameter of 40 mm. If it is subjected to the two force components at its end as shown, determine the state of stress at point *A* and show the results on a differential volume element located at this point.

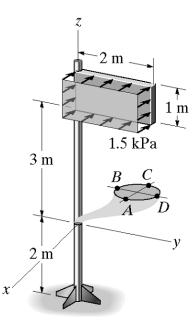


2. The beam supports the loading shown. Determine the state of stress at point E and F at section a-a, and represent the results on a differential volume element located at each of theses points.



Name:

3. The sign plate is subjected to the uniform wind loading. Determine the stress components at points *A* and *B* on the 100-mm-diameter supporting post. Show the results on a volume element located at each of these points.



4. The solid rod is subjected the loading shown. Determine the state of stress at point *C*, and show the results on a differential volume element located at this point.

